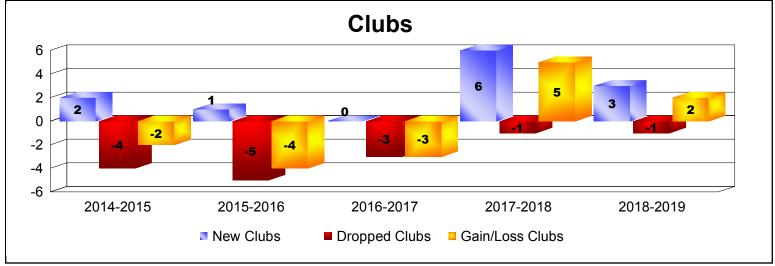
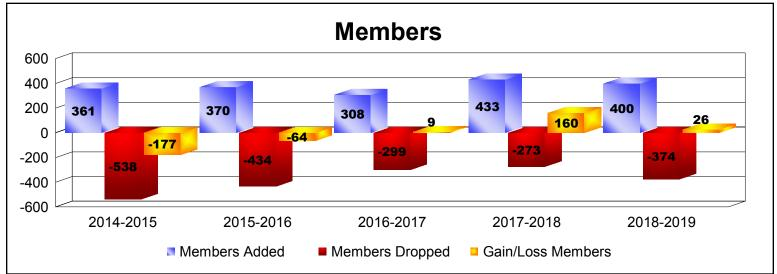
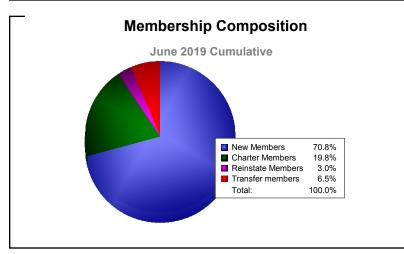
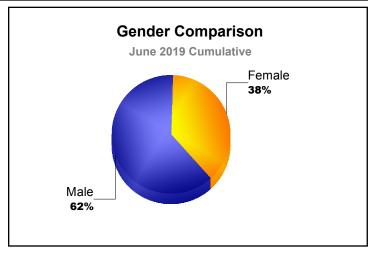
District 108AB As of June 2019 Cumulative

Year	New Clubs	Dropped Clubs	Gain/ Loss Clubs	New Members	Charter Members	Reinstate Members	Transfer Members	Total Member Added	Total Members Dropped	Gain/ Loss Members
2014-2015	2	-4	-2	220	67	7	67	361	-538	-177
2015-2016	1	-5	-4	233	23	16	98	370	-434	-64
2016-2017	0	-3	-3	265	0	19	24	308	-299	9
2017-2018	6	-1	5	246	156	9	22	433	-273	160
2018-2019	3	-1	2	283	79	12	26	400	-374	26
Average	2	-3	0	249	65	13	47	374	-384	-9









MBR0065 Page 1 of 1 10/3/2019 3:08:13PM